Fixed price turn-key home



Lot 6 New Road, Blakeview.





Seamless living.

Bentley Road promises the ideal balance of convenience and community.

Bentley Road has been designed to offer an accessible and simple path to home ownership. Located within the fresh and vibrant suburb of Blakeview, this range of new homes is an ideal place to suit many lifestyles and family dynamics.

Education is within easy reach, with Blakeview Crossing Christian College just a short walk away and Trinity College and Blakeview Primary only minutes away by car. Families with young children

will also appreciate the range of quality childcare centres in the area, ensuring support for every stage of learning.

Bentley Road is surrounded by everyday conveniences. Just a short walk or quick drives brings you to Blakes Crossing Shopping Centre, offering over 13 shopping experiences, including cafes, a supermarket, pharmacy and more. Venture just five minutes further and you'll reach Munno Para Shopping City, home to fantastic homemaking stores and a variety of retail options.



At Bentley Road you have the opportunity to secure an affordable, fixed price house and land package within the established northern suburb, Blakeview.

All homes at Bentley Road will feature spacious open plan living and quality inclusions.

These homes are at a fixed price, with no hidden costs or surprises, meaning that buying has never been easier.

Bentley Road is a partnership between the South Australian Housing Trust and Fairmont First, where all properties will be available to those who qualify via HomeSeeker SA. To see if you are eligible, please visit bentleyrd.com. au/how-to-buy or https://www.homeseeker.sa.gov.au/buying-a-home/homeseeker-sa-eligibility

Fairmont*first*





Am I eligible to purchase?

To find out if you are eligible to buy a home through HomeSeeker SA and Bentley Road you need to answer 'yes' to the following statements.

- Either I am or the person I am buying the home with are/is an Australian citizen or holds permanent residency in Australia and is 18 years or older.
- My annual household income is less than \$140,000 before tax (couple or family) OR \$110,000 before tax (single)
- My assets are valued at less than \$693,500 (couple or family) OR \$543,750 (single).
- I do not currently own any residential property, including overseas or in regional Australia
- If I do currently own a residential property I have a binding contract

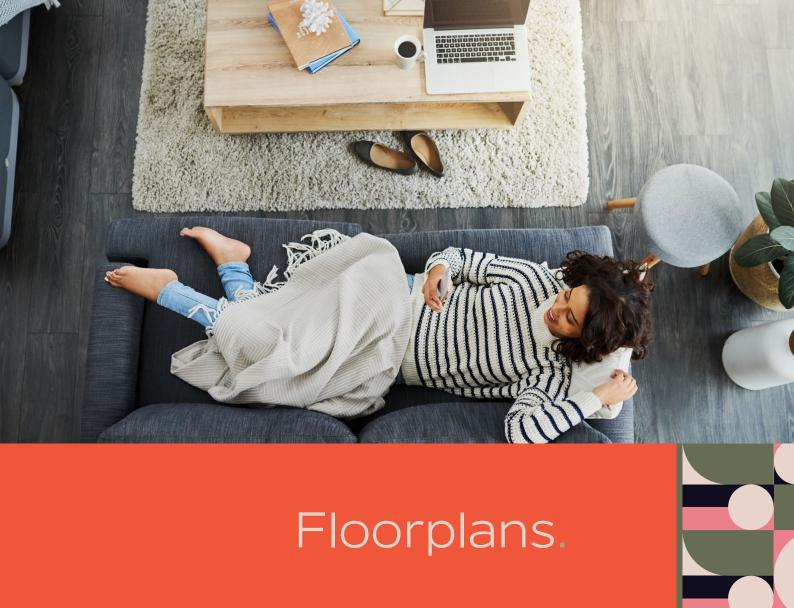
for the sale of that property in place.

- I will live in my new home bought through HomeSeeker SA for a continuous period of no less than 6 months following property settlement.
- I have saved enough money for a deposit and upfront fees and charges to buy a home.
- I have finance pre-approval from a bank or finance institution.

Confirming your eligibility:

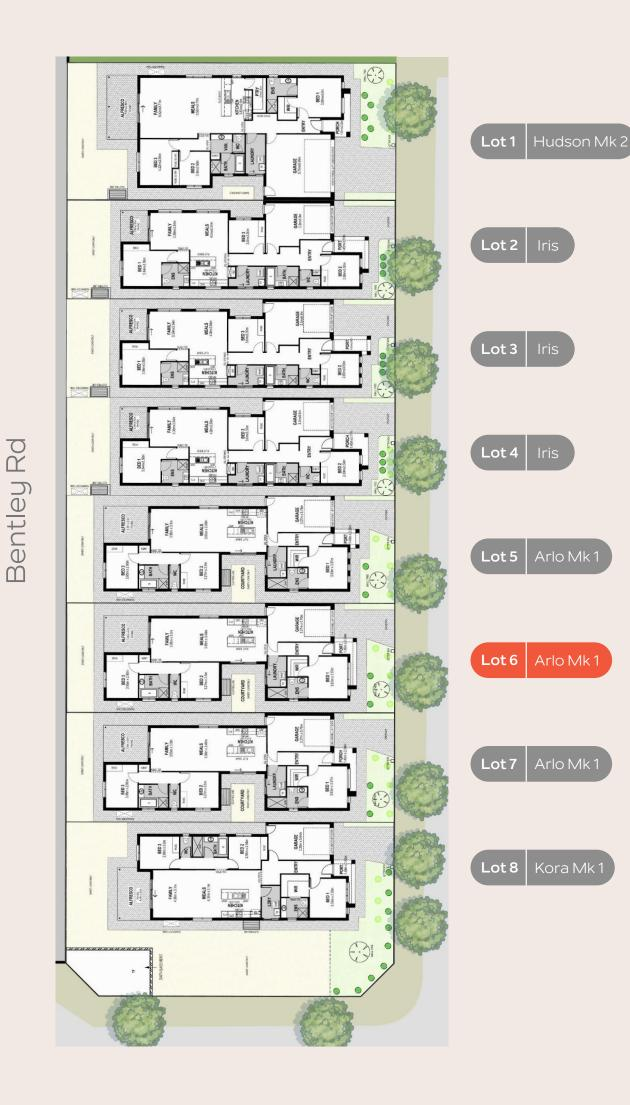
To confirm your eligibility, you simply need to sign a Declaration of Eligibility (in the form of a Statutory Declaration) stating you meet the eligibility requirements.

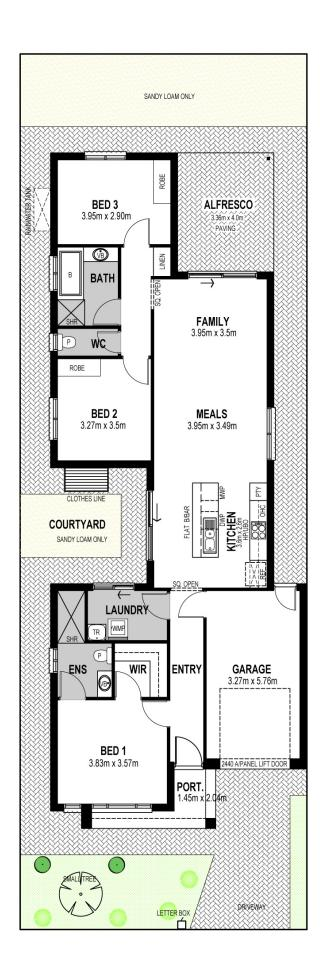
Refer to website to download form - bentleyrd.com.au/how-to-buy



Bentley Road features a selection of beautifully designed 2 and 3 bedroom homes, crafted to offer both comfort and style.

The first release at Bentley Road includes a range of floorplans to select from. Choose your desired allotment based on its location within the release.





Lot 6.

New Rd. Blakeview













Living 129.18m²

Porch 4.89m²

Alfresco 13.70m²

Garage 21.72m²

Total 169.49m²

Lot 6

Width 10m

Depth 30m

Solar Panels 3.32KW - No Battery Ceiling height 2700mm Internal linings 10mm Boral sheetrock plasterboard Entrance doors Panelcarve Entry Door PPC104 Primed (820mm wide) Other external doors Corinthian Flush Panel External hardware Tristan Lever Entrance Set Satin Chrome with Dexton Deadlock Single Cylinder Satin Chrome Internal doors Corinthian Painted Redicote Flush Panel doors Internal door hardware Tristan Lever Passage/Privacy Set Satin Chrome Insulation Internal Walls: R2.0, External Walls: R2.5, Ceiling: R5.0 Cornices Cove 90mm Skirtings 67x18mm MDF bevel profile Window architraves 67x18mm MDF bevel profile Window architraves Matt acrylic, 2 coat system Built in robes (as per plan) Mirror sliding doors (if applicable) Electrical Hard wired smoke detectors with battery backup, meter isolator & 6ka circuit breaker and earth leakage safety switch to meter box. Lighting Downlights to entry & main living areas, batten lights to remainder. Exhaust fans To all bathrooms NBN provision - (single storey) double p/point for HUB, conduit from pit to home located to future HUB, earth point on ONT to main electr	GENERAL	
Internal linings 10mm Boral sheetrock plasterboard Entrance doors Panelcarve Entry Door PPC104 Primed (820mm wide) Other external doors Corinthian Flush Panel External hardware Tristan Lever Entrance Set Satin Chrome with Dexton Deadlock Single Cylinder Satin Chrome Internal doors Corinthian Painted Redicote Flush Panel doors Internal door hardware Tristan Lever Passage/Privacy Set Satin Chrome Insulation Internal Walls: R2.0, External Walls: R2.5, Ceiling: R5.0 Cornices Cove 90mm Skirtings 67x18mm MDF bevel profile Window architraves 67x18mm MDF bevel profile Window architraves Matt acrylic, 2 coat system Built in robes (as per plan) Mirror sliding doors (If applicable) Electrical Hard wired smoke detectors with battery backup, meter isolator & 6ka circuit breaker and earth leakage safety switch to meter box. Lighting Downlights to entry & main living areas, batten lights to remainder. Exhaust fans To all bathrooms NBN provision (single storey) double p/point for HUB, conduit from pit to home located to future HUB, earth point on ONT to main electrical earth Hot water service 270L (HDC 270) heat pump hot water service Air-conditioning Split system to main living area and ceiling fans with light to bedrooms.	Solar Panels	3.32KW - No Battery
Entrance doors Panelcarve Entry Door PPC104 Primed (820mm wide) Other external doors Corinthian Flush Panel External hardware Tristan Lever Entrance Set Satin Chrome with Dexton Deadlock Single Cylinder Satin Chrome Internal doors Corinthian Painted Redicote Flush Panel doors Internal door hardware Tristan Lever Passage/Privacy Set Satin Chrome Insulation Internal Walls: R2.0, External Walls: R2.5, Ceiling: R5.0 Cornices Cove 90mm Skirtings 67x18mm MDF bevel profile Window architraves 67x18mm MDF bevel profile Window architraves Matt acrylic, 2 coat system Built in robes (as per plan) Mirror sliding doors (If applicable) Electrical Hard wired smoke detectors with battery backup, meter isolator & 6ka circuit breaker and earth leakage safety switch to meter box. Lighting Downlights to entry & main living areas, batten lights to remainder. Exhaust fans To all bathrooms NBN provision NBN provision - (single storey) double p/point for HUB, conduit from pit to home located to future HUB, earth point on ONT to main electrical earth Hot water service 270L (HDC 270) heat pump hot water service Air-conditioning Split system to main living area and ceiling fans with light to bedrooms. Garage door Automated panel lift door with two remote controls	Ceiling height	2700mm
Other external doors	Internal linings	10mm Boral sheetrock plasterboard
External hardware Tristan Lever Entrance Set Satin Chrome with Dexton Deadlock Single Cylinder Satin Chrome Internal doors Corinthian Painted Redicote Flush Panel doors Internal door hardware Tristan Lever Passage/Privacy Set Satin Chrome Insulation Internal Walls: R2.0, External Walls: R2.5, Ceiling: R5.0 Cornices Cove 90mm Skirtings 67x18mm MDF bevel profile Window architraves 67x18mm MDF bevel profile Paint system Matt acrylic, 2 coat system Built in robes (as per plan) Mirror sliding doors (If applicable) Electrical Hard wired smoke detectors with battery backup, meter isolator & 6ka circuit breaker and earth leakage safety switch to meter box. Lighting Downlights to entry & main living areas, batten lights to remainder. Exhaust fans To all bathrooms NBN provision NBN provision - (single storey) double p/point for HUB, conduit from pit to home located to future HUB, earth point on ONT to main electrical earth Hot water service 270L (HDC 270) heat pump hot water service Air-conditioning Split system to main living area and ceiling fans with light to bedrooms. Garage door Automated panel lift door with two remote controls	Entrance doors	Panelcarve Entry Door PPC104 Primed (820mm wide)
Internal doors Corinthian Painted Redicote Flush Panel doors Internal door hardware Tristan Lever Passage/Privacy Set Satin Chrome Insulation Internal Walls: R2.0, External Walls: R2.5, Ceiling: R5.0 Cornices Cove 90mm Skirtings 67x18mm MDF bevel profile Window architraves 67x18mm MDF bevel profile Paint system Matt acrylic, 2 coat system Built in robes (as per plan) Mirror sliding doors (If applicable) Electrical Hard wired smoke detectors with battery backup, meter isolator & 6ka circuit breaker and earth leakage safety switch to meter box. Lighting Downlights to entry & main living areas, batten lights to remainder. Exhaust fans To all bathrooms NBN provision (single storey) double p/point for HUB, conduit from pit to home located to future HUB, earth point on ONT to main electrical earth Hot water service 270L (HDC 270) heat pump hot water service Air-conditioning Split system to main living area and ceiling fans with light to bedrooms. Garage door Automated panel lift door with two remote controls	Other external doors	Corinthian Flush Panel
Internal door hardware Insulation Internal Walls: R2.0, External Walls: R2.5, Ceiling: R5.0 Cornices Cove 90mm Skirtings 67x18mm MDF bevel profile Window architraves 67x18mm MDF bevel profile Paint system Matt acrylic, 2 coat system Built in robes (as per plan) Mirror sliding doors (If applicable) Electrical Hard wired smoke detectors with battery backup, meter isolator & 6ka circuit breaker and earth leakage safety switch to meter box. Lighting Downlights to entry & main living areas, batten lights to remainder. Exhaust fans To all bathrooms NBN provision NBN provision - (single storey) double p/point for HUB, conduit from pit to home located to future HUB, earth point on ONT to main electrical earth Hot water service 270L (HDC 270) heat pump hot water service Air-conditioning Split system to main living area and ceiling fans with light to bedrooms.	External hardware	Tristan Lever Entrance Set Satin Chrome with Dexton Deadlock Single Cylinder Satin Chrome
Insulation Internal Walls: R2.0, External Walls: R2.5, Ceiling: R5.0 Cornices Cove 90mm Skirtings 67x18mm MDF bevel profile Window architraves 67x18mm MDF bevel profile Paint system Matt acrylic, 2 coat system Built in robes (as per plan) Mirror sliding doors (If applicable) Electrical Hard wired smoke detectors with battery backup, meter isolator & 6ka circuit breaker and earth leakage safety switch to meter box. Lighting Downlights to entry & main living areas, batten lights to remainder. Exhaust fans To all bathrooms NBN provision (Single storey) double p/point for HUB, conduit from pit to home located to future HUB, earth point on ONT to main electrical earth Hot water service 270L (HDC 270) heat pump hot water service Air-conditioning Split system to main living area and ceiling fans with light to bedrooms. Garage door Automated panel lift door with two remote controls	Internal doors	Corinthian Painted Redicote Flush Panel doors
Cornices Cove 90mm Skirtings 67x18mm MDF bevel profile Window architraves 67x18mm MDF bevel profile Paint system Matt acrylic, 2 coat system Built in robes (as per plan) Mirror sliding doors (If applicable) Electrical Hard wired smoke detectors with battery backup, meter isolator & 6ka circuit breaker and earth leakage safety switch to meter box. Lighting Downlights to entry & main living areas, batten lights to remainder. Exhaust fans To all bathrooms NBN provision NBN provision - (single storey) double p/point for HUB, conduit from pit to home located to future HUB, earth point on ONT to main electrical earth Hot water service 270L (HDC 270) heat pump hot water service Air-conditioning Split system to main living area and ceiling fans with light to bedrooms. Garage door Automated panel lift door with two remote controls	Internal door hardware	Tristan Lever Passage/Privacy Set Satin Chrome
Skirtings 67x18mm MDF bevel profile Window architraves 67x18mm MDF bevel profile Paint system Matt acrylic, 2 coat system Built in robes (as per plan) Mirror sliding doors (If applicable) Electrical Hard wired smoke detectors with battery backup, meter isolator & 6ka circuit breaker and earth leakage safety switch to meter box. Lighting Downlights to entry & main living areas, batten lights to remainder. Exhaust fans To all bathrooms NBN provision NBN provision - (single storey) double p/point for HUB, conduit from pit to home located to future HUB, earth point on ONT to main electrical earth Hot water service 270L (HDC 270) heat pump hot water service Air-conditioning Split system to main living area and ceiling fans with light to bedrooms. Garage door Automated panel lift door with two remote controls	Insulation	Internal Walls: R2.0, External Walls: R2.5, Ceiling: R5.0
Window architraves 67x18mm MDF bevel profile Paint system Matt acrylic, 2 coat system Built in robes (as per plan) Mirror sliding doors (If applicable) Electrical Hard wired smoke detectors with battery backup, meter isolator & 6ka circuit breaker and earth leakage safety switch to meter box. Lighting Downlights to entry & main living areas, batten lights to remainder. Exhaust fans To all bathrooms NBN provision (single storey) double p/point for HUB, conduit from pit to home located to future HUB, earth point on ONT to main electrical earth Hot water service 270L (HDC 270) heat pump hot water service Air-conditioning Split system to main living area and ceiling fans with light to bedrooms. Garage door Automated panel lift door with two remote controls	Cornices	Cove 90mm
Paint system Matt acrylic, 2 coat system Built in robes (as per plan) Mirror sliding doors (If applicable) Electrical Hard wired smoke detectors with battery backup, meter isolator & 6ka circuit breaker and earth leakage safety switch to meter box. Lighting Downlights to entry & main living areas, batten lights to remainder. Exhaust fans To all bathrooms NBN provision - (single storey) double p/point for HUB, conduit from pit to home located to future HUB, earth point on ONT to main electrical earth Hot water service Air-conditioning Split system to main living area and ceiling fans with light to bedrooms. Garage door Automated panel lift door with two remote controls	Skirtings	67x18mm MDF bevel profile
Built in robes (as per plan) Mirror sliding doors (If applicable) Electrical Hard wired smoke detectors with battery backup, meter isolator & 6ka circuit breaker and earth leakage safety switch to meter box. Lighting Downlights to entry & main living areas, batten lights to remainder. Exhaust fans To all bathrooms NBN provision (single storey) double p/point for HUB, conduit from pit to home located to future HUB, earth point on ONT to main electrical earth Hot water service 270L (HDC 270) heat pump hot water service Air-conditioning Split system to main living area and ceiling fans with light to bedrooms. Garage door Automated panel lift door with two remote controls	Window architraves	67x18mm MDF bevel profile
Electrical Hard wired smoke detectors with battery backup, meter isolator & 6ka circuit breaker and earth leakage safety switch to meter box. Lighting Downlights to entry & main living areas, batten lights to remainder. Exhaust fans To all bathrooms NBN provision - (single storey) double p/point for HUB, conduit from pit to home located to future HUB, earth point on ONT to main electrical earth Hot water service 270L (HDC 270) heat pump hot water service Air-conditioning Split system to main living area and ceiling fans with light to bedrooms. Garage door Automated panel lift door with two remote controls	Paint system	Matt acrylic, 2 coat system
earth leakage safety switch to meter box. Lighting Downlights to entry & main living areas, batten lights to remainder. Exhaust fans To all bathrooms NBN provision NBN provision - (single storey) double p/point for HUB, conduit from pit to home located to future HUB, earth point on ONT to main electrical earth Hot water service 270L (HDC 270) heat pump hot water service Air-conditioning Split system to main living area and ceiling fans with light to bedrooms. Garage door Automated panel lift door with two remote controls	Built in robes (as per plan)	Mirror sliding doors (If applicable)
Exhaust fans To all bathrooms NBN provision - (single storey) double p/point for HUB, conduit from pit to home located to future HUB, earth point on ONT to main electrical earth Hot water service 270L (HDC 270) heat pump hot water service Air-conditioning Split system to main living area and ceiling fans with light to bedrooms. Garage door Automated panel lift door with two remote controls	Electrical	<u> </u>
NBN provision - (single storey) double p/point for HUB, conduit from pit to home located to future HUB, earth point on ONT to main electrical earth Hot water service 270L (HDC 270) heat pump hot water service Air-conditioning Split system to main living area and ceiling fans with light to bedrooms. Garage door Automated panel lift door with two remote controls	Lighting	Downlights to entry & main living areas, batten lights to remainder.
MBN provision future HUB, earth point on ONT to main electrical earth Hot water service 270L (HDC 270) heat pump hot water service Air-conditioning Split system to main living area and ceiling fans with light to bedrooms. Garage door Automated panel lift door with two remote controls	Exhaust fans	To all bathrooms
Air-conditioning Split system to main living area and ceiling fans with light to bedrooms. Garage door Automated panel lift door with two remote controls	NBN provision	
Garage door Automated panel lift door with two remote controls	Hot water service	270L (HDC 270) heat pump hot water service
	Air-conditioning	Split system to main living area and ceiling fans with light to bedrooms.
Kitchen Overhead cupboards and microwave provision (inc pot-drawer) to kitchen	Garage door	Automated panel lift door with two remote controls
	Kitchen	Overhead cupboards and microwave provision (inc pot-drawer) to kitchen

EXTERNAL

DESERT

Inspired by the ruggedness and earthy tones of the desert landscape.

Render to piers	Colorbond Evening Haze
Roof	Colorbond Monument
Gutters	Colorbond Monument
Fascias	Colorbond Night Sky
Bricks	PGH Origin Grampian Blue
Mortar	Natural Grey
Garage door	Colorbond Monument
Front door	Colorbond Evening Haze
Windows	Black
Porch tile	Black Textured 300x300mm









LANDSCAPING

Paving	To driveway, perimeter and alfresco
Fencing & gates	Good neighbour fencing + plinth (if required) to side and rear yard, includes 1 side gate. Colorbond Monument
Soft Landscaping	Minimal plantings, irrigation, 1 small tree to front, clothes line, letterbox. Sandy loam to rear
Stormwater	90mm PVC - connection to street/easement
Rainwater Tank	1000L
Retaining	Plinth if applicable
Soil removal	By builder

KITCHEN









Phoenix Pina Sink Mixer*

Westinghouse 600mm Electric Cooktop

Westinghouse 600mm Electric Oven

Westinghouse 600mm Slideout Rangehood

Sink	Seima Leto 750 Undermount Sink, 2 bowls
Sink mixer	Phoenix Pina Sink Mixer 200mm Gooseneck, Chrome
Cooktop	Westinghouse 600mm Electric Cooktop
Oven	Westinghouse 600mm Multi-function Electric Oven
Rangehood	Westinghouse 600mm Slideout Rangehood

BATHROOMS











Semi frameless shower

Seima Chios Close Coupled Toilet Suite

Phoenix Pina Wall Mixer & Vivid High-Rise Shower Arm

Phoenix Radii accessories incl. shower shelf, double towel rail & toilet roll holder*

Seima Kyra 017 Square Basin

Basin	Seima Kyra 017 Square Ceramic Basin (Inset to main bathroom/semi recessed to ensuite)
Bath	Seima Syros Inset Bath
Tapware	Phoenix Pina Basin Mixer, Pina Wall Mixers, Pina Bath Outlet, Vivid High-Rise Shower Arm, Chrome
Accessories	Phoenix Radii Accessories incl. 600mm Double Towel Rail Round Plate, Toilet Roll Holder Round Plate, Metal Shower Shelf Round Plate, Chrome
Shower screen	600 Series Semi Frameless - Clear Glass, Polished Silver
Toilet suite	Seima Chios Close Coupled Toilet
Floor grate	Square Grate 80mm Stainless Steel
Mirrors	Mirror Full With of Vanity 750mm H x 4mm polished edge, over all vanity units (where applicable)
Fan	Exhaust fan to ensuite - heat lamp to main bathroom

LAUNDRY	
Laundry sink	Seima Tilos Trough & Cabinet, White Stainless Steel, 45 litre
Sink mixer	Phoenix Ivy Sink Mixer, Chrome



Internal colours.

At Bentley Road, you'll have the option to make it your own with the choice of four timeless and inspiring colour schemes, carefully curated by our team of designers.

Feel at ease in your surroundings by enjoying a home that reflects you.



ORGANIC

Fresh tones compliment subtle layered environmental elements, creating a sense of comfort and relaxation.

FLOORING







Savanna Cottonwood

Montana Oak Light Beige

Astra White Matt

KITCHEN

Benchtop	Formica Purestone Velour
Splashback	White Undulated Subway 75x300 Horizontal Stack Lay with Ultra White Grout
Lower cupboards (inc fridge and pantry)	Formica Crystal White Velour
Overhead cupboards	Formica Grassland Velour
Joinery handle	Ferrara Lip Pull White - no handles to overhead cupboards

BATHROOMS

Benchtop	Formica Soft Oak Velour (Laminate)
Cupboard	Formica Grassland Velour
Floor tiles	Astra White Matt 300x300 with Misty Grey grout
Wall tiles	Astra White Matt 300x300 stackbond with Misty Grey grout
Joinery handle	Ferrara Lip Pull White

LAUNDRY

Floor tiles	Astra White Matt 300x300 with Misty Grey grout
Wall tiles	Astra White Matt 300x300 stackbond with Misty Grey grout

GENERAL

Internal wall paint	Wattyl Spirit Grey
Main floor	Clix 7mm Montana Oak Light Beige
Carpet	EC Savanna Cottonwood



URBAN

Strong and contemporary, with a balance of modern lines and materials, embracing elements of inner city living.

FLOORING







Compass Pitch

Old Oak Grey Brushed

Matang Mid Grey Matt

KITCHEN

Benchtop	Laminex Nero Grafite Natural
Splashback	Grey Undulated Subway 75x300 Horizontal Stack Lay with Misty Grey Grout
Lower cupboards (inc fridge and pantry)	Polytec Stone Grey Matt
Overhead cupboards	Polytec Stone Grey Matt
Joinery handle	Dallas Dull Brushed Nickel - no handles to overhead cupboards

BATHROOMS

Benchtop	Laminex Grigio Grafite Natural
Cupboard	Laminex Battalion Natural
Floor tiles	Matang Mid Grey Matt 300x300 with Slate Grey Grout
Wall tiles	Plain White Matt 300x400, horizontal stack bond with Ultrawhite grout
Joinery handle	Livorno Dull Brushed Nickel

LAUNDRY

Floor tiles	Matang Mid Grey Matt 300x300 with Slate Grey Grout
Wall tiles	Plain White Matt 300x400, horizontal stack bond with Ultrawhite grout

GENERAL

Internal wall paint	Wattyl Floral White
Main floor	Clix 7mm Old Oak Grey Brushed
Carpet	Quest Compass Pitch



COASTAL

Overhead cupboards

Joinery handle

Light, bright, natural materials and a warm harmonic colour palette evoking the calm and

FLOORING







Summit Point Feathertop

Classic Oak White Varnished

Kempsey Sabbia Matt

KITCHEN	
Benchtop	Laminex White Valencia Natural
Splashback	Cream Undulated Subway 75x300 Horizontal Stack Lay with Misty Grey Grout
Lower cupboards (inc fridge	Polytec Classic White Matt
and pantry)	

Dallas Dull Brushed Nickel - no handles to overhead cupboards

Polytec Classic White Matt

BATHROOMS	
Benchtop	Formica Autumn Oak Velour (Laminate)
Cupboard	Polytec Classic White Matt
Floor tiles	Kempsey Sabbia Matt 300x300 with Mudberry Grout
Wall tiles	Plain White Matt 300x400, horizontal stack bond with Ultrawhite grout
Joinery handle	Dallas Dull Brushed Nickel

LAUNDRY	
Floor tiles	Kempsey Sabbia Matt 300x300 with Mudberry Grout
Wall tiles	Plain White Matt 300x400, horizontal stack bond with Ultrawhite grout

GENERAL	
Internal wall paint	Wattyl Slightly
Main floor	Clix 7mm Classic Oak White Varnished
Carpet	EC Summit Point Feathertop



SCANDINAVIAN

A minimalist and restrained warm colour palette with a focus on clean simple lines and functionality.

FLOORING







Compass Maverick

Montana Oak Light Beige

Kempsey White

KITCHEN

Benchtop	Laminex Carrara Delicata		
Splashback	White Undulated Subway 75x300 Horizontal Stack Lay with Ultra White Grout		
Lower cupboards (inc fridge and pantry)	Laminex Ghostgum Natural		
Overhead cupboards	Laminex Ghostgum Natural		
Joinery handle	Dallas Chrome - no handles to overhead cupboards		

BATHROOMS

Benchtop	Laminex Carrara Delicata Natural
Cupboard	Wilsonart Landmark Wood Xtreme Matt - Vertical
Floor tiles	Kempsey White Matt 300x300 with Misty Grey grout
Wall tiles	Plain White Gloss 300x400, horizontal stack bond with Ultrawhite grout
Joinery handle	Dallas Chrome

LAUNDRY

Floor tiles	Kempsey Sabbia Matt 300x300 with Mudberry Grout
Wall tiles	Plain White Matt 300x400, horizontal stack bond with Ultrawhite grout

\sim \sim		Λ Ι	

Internal wall paint	Wattyl Feather Dawn
Main floor	Clix 7mm Montanna Oak Light Beige
Carpet	Quest Compass Maverick



For more information visit: **bentleyrd.com.au**



